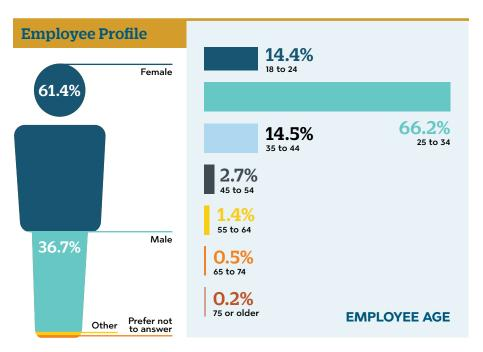
Awareness Segment | Active Employees Age 35 and Under

1,318 Responses (11.90% Response Rate)





ANTICIPATED LENGTH OF EMPLOYMENT

A few times a month

56%

Never

4% Less than 1 year	21.6% 1 - 5 years	17.3% 6 - 10 years	7.3% 11 - 15 years	7.2% 16 - 20 years	42.7% 20 or more years		
HOW OFTEN YOU WORK I HOME?		s.6% se a week			16.5% A few times a week		
9.	8%						

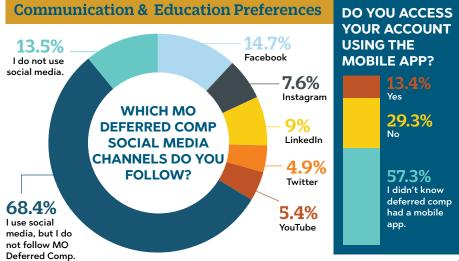
Once a week

Once a month

CURRENT STATE AGENCY OF WORK

Corrections	13.4%
Social Services	10.4%
Public Safety	7.4%
Health and Senior Services	7.1%
Judiciary	6.3%
Mental Health	5.8%
Higher Education	5.8%
Transportation (MoDOT)	5.8%
Elementary & Secondary Education	5.1%
Natural Resources (DNR)	4.1%
Conservation	3.3%
Other	3.2%
Revenue	2.8%
Office of Administraion	2.6%
Labor & Industrial Relations (DOLIR)	2.4%

Insurance, Financial Institutions & Professional Registration	2.3%
Public Defender	2.1%
Economic Development	2.0%
Agriculture	1.7%
Governor	1.4%
Attorney General's Office	1.3%
Legislature	0.9%
MOSERS	0.8%
Secretary of State	0.6%
Lt. Governor	0.4%
State Auditor Office	0.4%
MPERS	0.3%
Treasurer's Office	0.3%
Lottery	0.2%



Awareness Segment | Active Employees Age 35 and Under

1,318 Responses (11.90% Response Rate)



FREQUENCY OF VISITS TO MO DEFERRED COMP'S WEBSITE



PREFERRED METHOD OF PLAN INFORMATION

- 1 Email (85%)
- Print or Mail (20.2%)
- 3 Text Message (18.7%)
- 4 Individual Appointment (9.9%)
- Website Article (9.9%)
- 6 Phone Call (9.1%)
- 7 Social Media (8.7%)
- 8 Other (1.3%)

HAVE YOU ATTENDED A MO DEFERRED COMP PRESENTATION IN THE PAST? 72.6% No Yes

PREFERRED PRESENTATION FORMAT

- Short Online Videos (44.3%)
- Online Webinar (24.6%)
- Live, in-person group seminar (16.7%)
- I prefer an individual meeting over group presentations. (14.3%)



PREFERRED TYPE OF MEETING WITH A FINANCIAL EDUCATION PROFESSIONAL

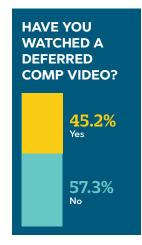


HAVE YOU MET WITH A MO DEFERRED COMP FINANCIAL EDUCATION PROFESSIONAL IN THE PAST?

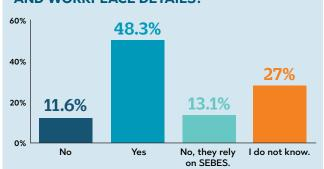


HOW DO YOU PREFER TO LEARN ABOUT A TOPIC?

- 1 Watch a video (41.3%)
- 2 Speak to an expert (37.3%)
- Read an article (20.2%)
- 4 Other (1.2%)



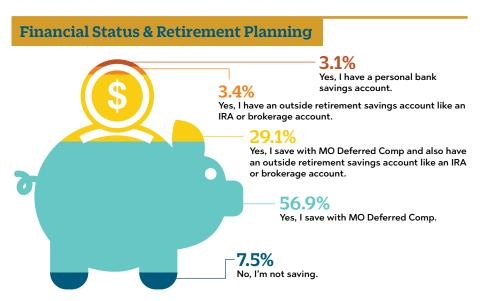
DOES YOUR AGENCY HOST NEW EMPLOYEE ORIENTATIONS TO REVIEW STATE BENEFITS AND WORKPLACE DETAILS?



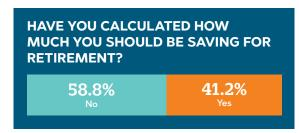
Awareness Segment | Active Employees Age 35 and Under

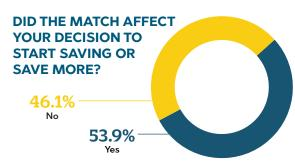
1,318 Responses (11.90% Response Rate)





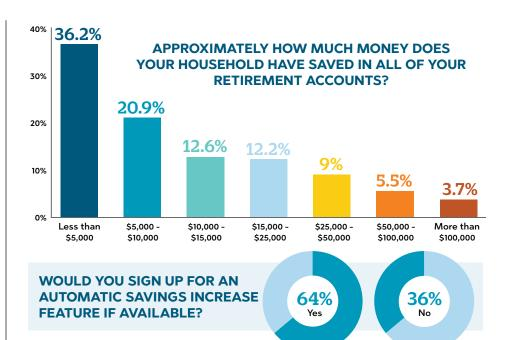
ARE YOU CURRENTLY SAVING FOR RETIREMENT?





PREFERRED WAY TO LOG INTO YOUR DEFERRED COMP ACCOUNT

- 1 Employee Self-Service (ESS) Portal (47.7%)
- MO Deferred Comp Website (30.6%)
- I do not access my account online. (7.7%)
- MO Deferred Comp Mobile App (6.3%%)
 - I do not have a MO
- 5 Deferred Comp account. (4.1%)
- 6 SEBES (3.7%)



HIGHEST EXPECTED SOURCE OF INCOME IN RETIREMENT

State pension or another defined benefit pension plan



Social Security

S S 5.4%

MO Deferred Comp Savings



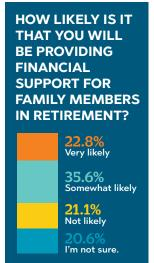
Other savings and investments



Working after retirement





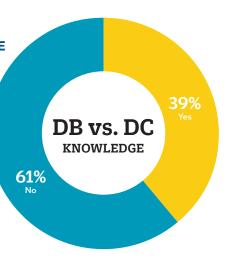


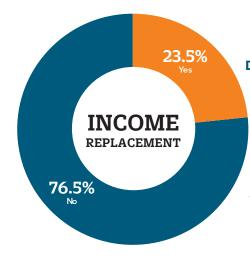
Awareness Segment | Active Employees Age 35 and Under

1.318 Responses (11.90% Response Rate)



DO YOU UNDERSTAND THE **DIFFERENCE BETWEEN YOUR** MOSERS OR MPERS DEFINED **BENEFIT PENSION (A PLAN** THAT PAYS YOU A FIXED MONTHLY RETIREMENT **INCOME PAYMENT FOR LIFE** AS LONG AS YOU MEET **CERTAIN AGE AND SERVICE REQUIREMENTS) AND THE MO DEFERRED COMP RETIREMENT SAVINGS PLAN?**





DO YOU KNOW WHAT PERCENTAGE OF YOUR INCOME IN RETIREMENT WILL COME FROM YOUR DEFINED BENEFIT **PENSION AND SOCIAL** SECURITY BENEFITS AND HOW MUCH YOU'LL HAVE TO SAVE NOW TO MAKE UP FOR YOUR SHORTAGE OF INCOME?

EXPECTED LIFESTYLE IN RETIREMENT

64.2% I plan to do more.

28.6% I assume my lifestyle will stay the same.

5.9% I plan to do less.

WORKING AFTER RETIREMENT

6.4%

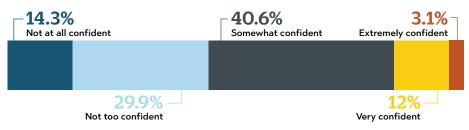
Yes, I plan on working another full-time job.

34.5% Yes, I plan on working part-time.

No, I plan on relaxing and enjoying life.

I'm not sure.

HOW CONFIDENT ARE YOU THAT YOU ARE SAVING ENOUGH MONEY TO BE FINANCIALLY PREPARED FOR RETIREMENT?



PREFERRED WAY TO WITHDRAW YOUR RETIREMENT SAVINGS

- Reoccurring, automatic installment payments; like a paycheck (40.8%)
- I'm not sure. (36.1%)
- Applying the 4% withdrawal rule (7.9%)
- Lump-sum withdrawal; all-at-once (7.4%)
- Partial withdrawals as needed (7.4%)
- Use the money to purchase an annuity (0.5%)

DO YOU CURRENTLY USE. OR HAVE YOU USED, A FINANCIAL ADVISOR? (NOT INCLUDING MO **DEFERRED COMP** FINANCIAL EDUCATION PROFESSIONALS).

